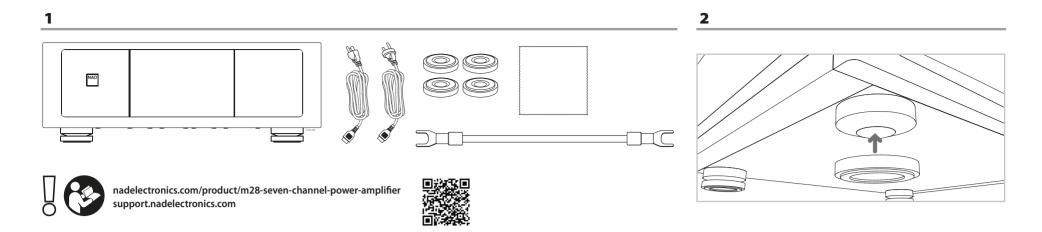
MAD M28 Seven Channel Power Amplifier Quick Setup Guide



M28 CONNECTION WITH M17/M17V2/M17V2i AND OTHER DEVICES (APPLICABLE TO 230V/EUROPEAN VERSION UNITS ONLY)




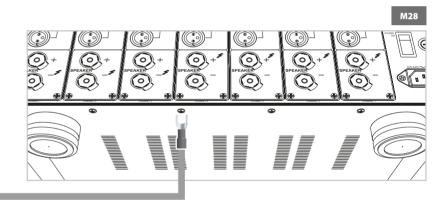
If your electrical outlet or AC plug has no earth connection like the examples shown to the left, it is **NECESSARY** that the ground terminals of the following products are connected together using the supplied grounding cable as illustrated below.



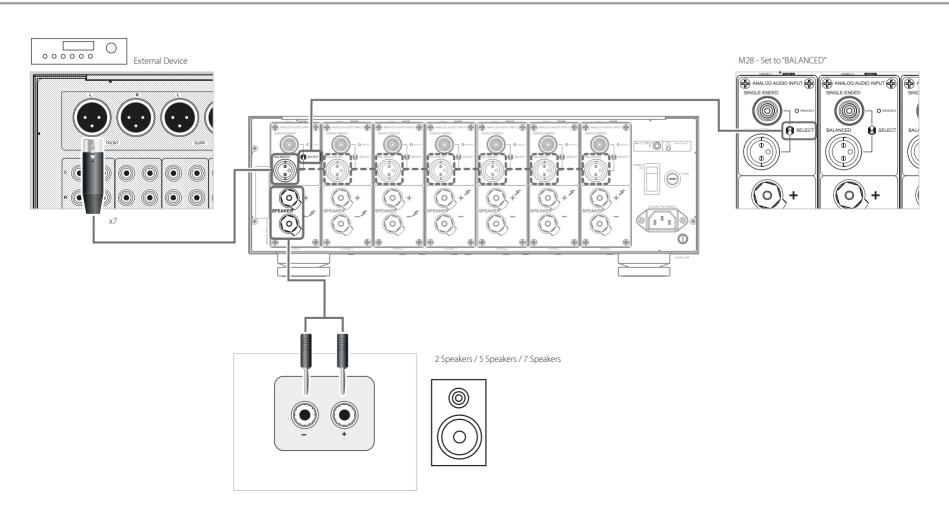
- Ensure that the units are handled carefully to avoid scratches or dents. Use protective cushions or pads to lay down the units when turning them over.
- If M28 is paired with other products, ensure that the supplied grounding cable is connected to M28's ground terminal and the other product's corresponding ground terminal
- (it may be marked 🖶 ; consult with your other product's service department for guidance in locating its ground connection).

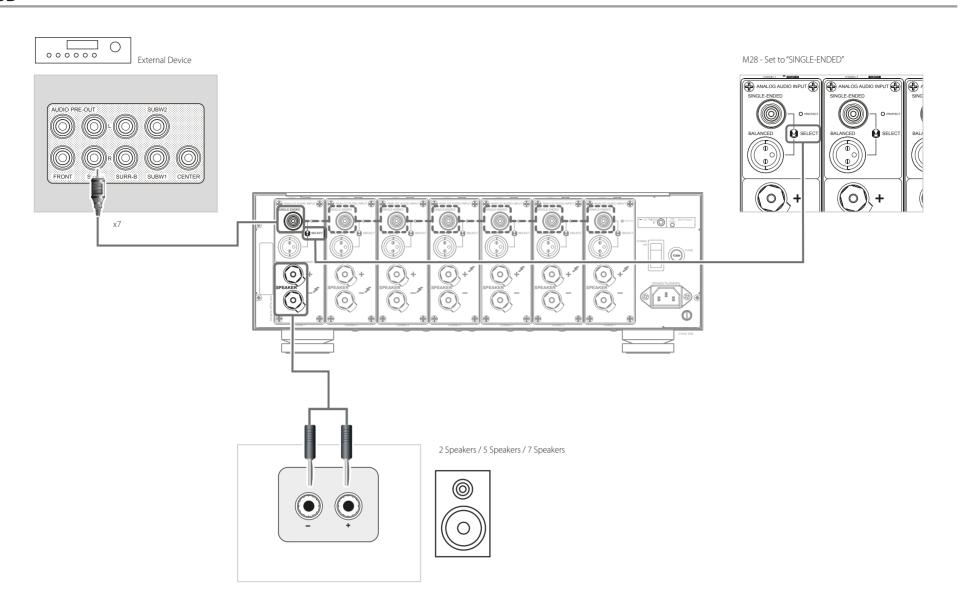
M17/M17V2/M17V2i

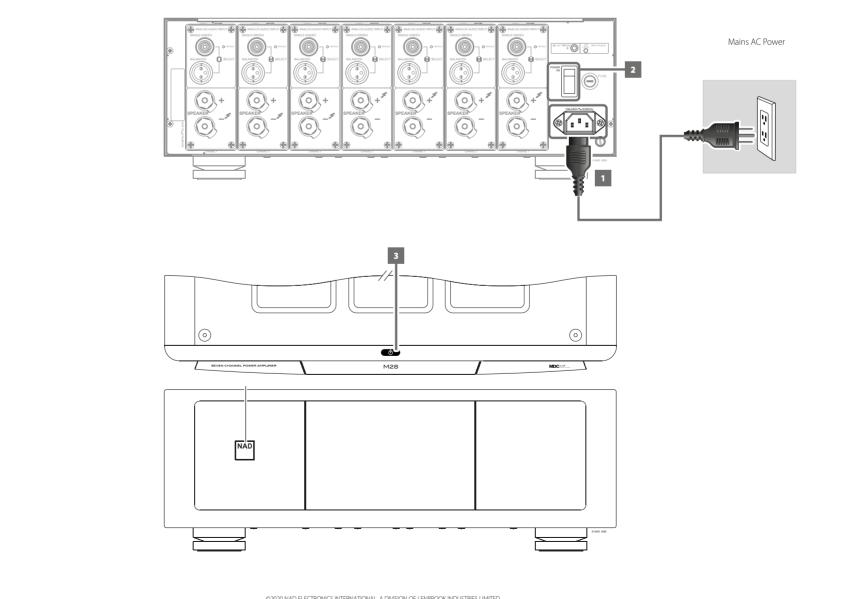




3A







©2020 NAD ELECTRONICS INTERNATIONAL, A DIVISION OF LENBROOK INDUSTRIES LIMITED All rights reserved. NAD and the NAD logo are trademarks of NAD Electronics International, a division of Lenbrook Industries Limited. No part of this publication may be reproduced, stored or transmitted in any form without the written permission of NAD Electronics International. M28-Q5-EN-V07 - 06/20

4